PROMOTECH

PRO-40 PBS | PIPE BEVELLING MACHINE



PRO 40 PBS is designed for beveling and facing pipes, tanks or tubes in a range of diameters from 200mm to 1000mm (8-40"). High-speed rotary milling head with replaceable inserts enables effective and efficient machining with bevel widths up to 45mm (1-3/4") and angles between 0° and 60°.

Internal beveling and J-groove end preparation is optionally available.



Use of heavy duty milling head in PRO 40 PBS offers accurate bevels in a fraction of the time compared to traditional single point machining. This feature saves time and money by excellent efficiency.

















Max bevel width 45mm

Bevel angle thickness 5mm from -60 to 60 200-1000mm

Facing off

Pipe ID beveling

Pipe OD beveling

Pipe J-groove beveling

PRO 40 PBS Technical specification	
Power supply	1~ 208 – 230 V, 50/60 Hz 3~ 208 – 230 V, 50/60 Hz
External pipe diameter range	200 - 1000mm (8"- 40") pipes longer than 830mm; 200 - 600 mm (8"- 23-5/8") pipes of 400-830mm length
Maximum allowed pipe weight	10 000 kg (22 000 lbs)*, if active support equipped with optional steel rollers
Min. pipe wall thickness	5 mm (3/16")
Pipe fixing	mechanical with chain
Feed rate	100-1100 mm/min
Beveling angle range	0-60° with continuous angle adjustment
Max OD bevel width	45mm (1-3/4")
Max ID bevel width	5mm (1/4") standard, up to 20mm ("13/16) - option
Beveling type "J"	YES - option
"J" type beveling radius	0.24 in./6mm or 0.31 in./8 mm
Product Code	UKS-0436-10-20-00-1

^{* 6000} kg (13 200 lbs) for plastic rollers of active support (standard)

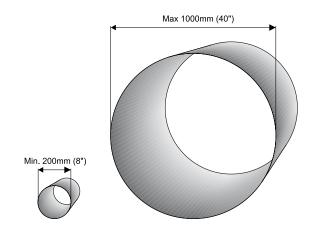
Standard shipping set:

- stationary pipe beveling machine
- active support (with plastic rollers)
- passive support (with steel rollers)
- standard milling head with 7 cutting inserts
- set of guiding chains
- 10 mm hex wrench
- 8 mm hex wrench
- 5 mm hex wrench
- torx T15P screwdriver
- Operator's Manual
- wooden box

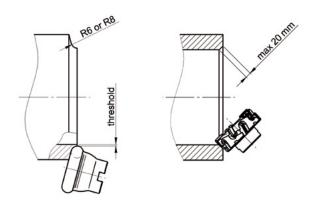


User-friendly control panel

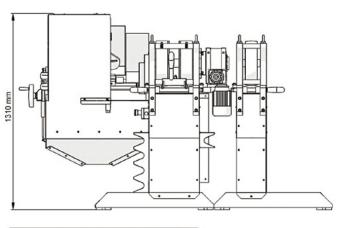
Range of diameters from 200mm up to 1000mm (8-40")

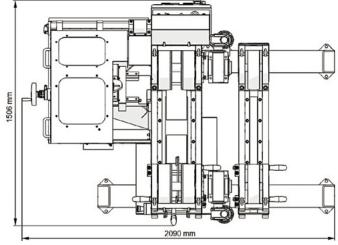


Operations with optional milling heads



Overall dimensions:






Beveling – standard accessories -



GLW-000013 Standard Milling head (7 inserts required)



PLY-000282 Cutting inserts for beveling 1pc (sold 10pcs/box)



SRB-000311 Insert fixing screw for PLY-000282

J-Groove Beveling - option —



GLW-000014 J-groove R6 milling head (6 inserts R6 required)



PLY-000198 Cutting insert for J groove R6 end preparation 1pc (sold 10pcs/box)



SRB-000297 Insert fixing screw for PLY-000198



GLW-000015 J-groove R8 milling head (5 inserts R8 required)



PLY-000201 Cutting insert for J groove R8 end preparation 1pc (sold 10pcs/box)




SRB-000367 Insert fixinig screw for PLY-000201

Internal Beveling - option



GLW-0436-19-00-00-0 Milling head for internal beveling



PLY-000282 Cutting inserts for beveling 1pc (sold 10pcs/box)



SRB-000311 Insert fixing screw for PLY-000282

Beveling of short pipes - option

Beveling of oval pipes - option

Beveling pipes up to 10 tons -option






DCS-0436-12-00-00-0 Clamping device for short pipes of 400-830mm length



WSP-0436-24-00-00-0 Oval pipe tracking attachment Available either with brand new machine or for retrofitting



KOL-0436-23-00-00-0 Steel roll for active pipe support 1pc (4pcs required)


Stainless Steels Beveling - option -



LNC-0436-25-01-00-0 Set of guiding chains for Stainless Steel



DCS-0436-25-10-00-0 Clamping device for short Stainless Steel pipes



KOL-000077 Wheel with Vulkollan tire 1pc (2 pcs needed)

Your local dealer:



RLK-0436-25-11-00-0 Stainless Steel roll for oval pipe tracking attachment

Features and benefits



Shields and internal lighting increase safety and comfort of the operator



Adjustable chain (ø 200-1000mm) ensures positive axial rotation



Heavy-duty adjustable pipe support (ø 200-1000mm)

