## PROMOTECH





### **ABM-30** AUTO FEED TRACKLESS BEVELLER

The ABM-30 portable beveling machine performs auto feed beveling on steel plates on top, face and bottom edges.

The beveller needs no track to move along steel plate to produce accurate high-quality double-side bevels without thermal distortion or creation of heat affected zone on plate thickness range 8-60 mm.

The ABM-30 features an infinitely adjustable bevel angle between – 70 and + 70 degrees and is capable of producing bevels up to 30 mm wide.

It also allows for facing in both directions with the milling head depth of 1 mm.

#### Features and benefits:

- needs no track to travel in both directions with feed speed up to 2 m/min
- 4 wheels feed drive eliminates hard physical work of the operator
- produces double-side bevels without having to flip the plate enhancing safety and reducing material handling time and expense
- · edge to Edge working range
- · semi-automatic feed stop at end of the metal sheet
- · variable spindle speed
- bevel width up to 30 mm (1-3/16")
- variable angle (-70°+70)°
- · max. plate thickness up to 60 mm
- innovative, robust chip protection solution





Top beveling



Bottom beveling



Facing-off



Top beveling Facing off



beveling

Dieta thisis and

Plate thickness max 60 mm



Bevel width up to 30 mm



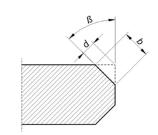
Bevel angle between -70 and 70°

ABM-30 TECHNICAL SPECIFICATION	
Voltage	1~ 200-240 V, 50/60 Hz 1~ 110-120 V, 50/60 Hz
Power	2200 W
Spindle rotational speed (without load)	1800-5850 rpm
Feed speed	0-2 m/min (0-6.5 ft/min)
Bevel angle (ß, Fig. 1)	From -70° to 70°
Maximum bevel width (b, Fig. 1)	30 mm (1.18")
Sheet thickness	8-60 mm (0.3-2.3")
Required ambient temperature	5-40°C
Weight	43 kg (94.8 lbs)

# Precise bevel angle setting



Convenient adjustment to plate thickness



#### Control panel

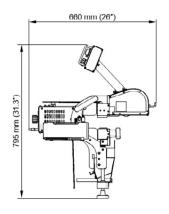
- · Feed direction indication
- Material detection
- Bar graph for motor load illustration
- · Visual warning signals

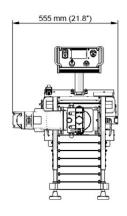




PROMOTECH ———— ABM-30

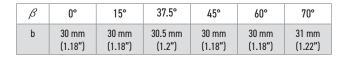
#### **Dimensions:**





#### Shipping set:

- Beveling machine (with a milling head and 5 cutting inserts)
- Tool box
- Drift
- 10 mm hex wrench
- 3 mm hex wrench
- 8 mm combination wrench
- Grease for screws Molykote 1000 (5 g, 0.17 oz)
- Operator's Manual



#### Additional accessory:

Transportation and storage trolley:







